

Approaching its 20th anniversary, Constellation Schools: Stockyard Community Elementary provides a well-rounded curriculum enriched with regular instruction in technology, the arts, physical education, health, and character education.

The school culture promotes high expectations for both

academics and behavior with programs to support social and emotional growth. Extracurricular offerings include Basketball, Volleyball, Pep Squad, and Yearbook Club. Students participate in community service and philanthropic projects throughout the school year, working with organizations including Cleveland Animal Protective League, Leukemia & Lymphoma Society, Juvenile Diabetes Research Foundation, and others.

The award-winning school develops productive citizens who can achieve and compete in a global society.

MISSION STATEMENT

To provide every child an opportunity to obtain an excellent education built on a foundation of character education for life long success.





GRADES SERVED

K-6

PRINCIPAL

Stephanie Eafford

EXECUTIVE PRINCIPAL

Cherie Kaiser

REGIONAL VICE PRESIDENT

Sarah O'Bryan

SCHOOL YEAR OPENED

2004-05

MANAGED BY ACCEL

2021-22

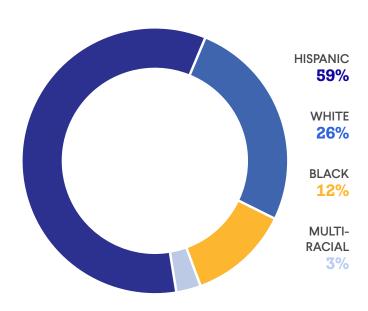
AUTHORIZER

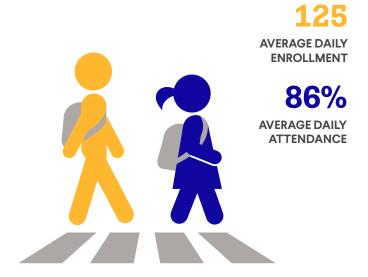
Educational Service

Center of Lake Erie West

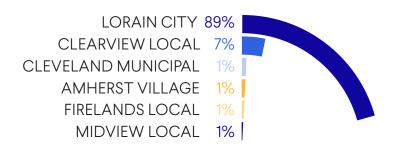


STUDENT DEMOGRAPHICS





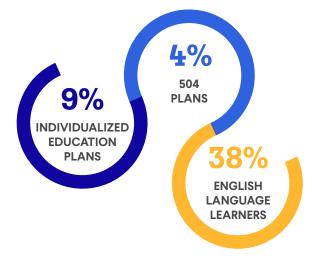
DISTRICTS OF RESIDENCE



INSTRUCTIONAL & SUPPORT STAFF

AVERAGE CLASS SIZE	25
STAFF TO STUDENT RAT	ΓΙΟ 12:1

SPECIAL POPULATIONS



100% ECONOMICALLY DISADVANTAGED

14% STUDENT MOBILITY RATE

0% UNHOUSED

HIGHLIGHTS

- 100% of students met the state requirements for promotion to Grade 4
- Provided 1053 instructional hours,
 14% more than the Ohio requirement for charter schools
- Expanded extracurricular programming to include basketball, chess & volleyball

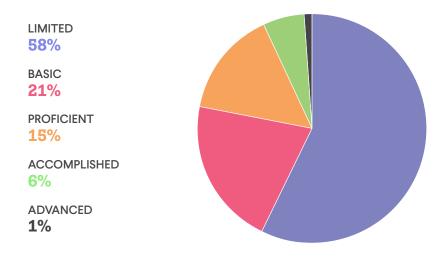


STATE REPORT CARD

PERFORMANCE INDEX SCORE 51.9	OVERALL RATING
ACHIEVEMENT COMPONENT	PROGRESS COMPONENT
GAP CLOSING COMPONENT	EARLY LITERACY COMPONENT



ACHIEVEMENT BY PERFORMANCE LEVEL



Constellation Schools: Stockyard Community Elementary met the following 11.6 goals set by Educational Service Center of Lake Erie West:

- Mission, Parent Satisfaction, Governing Board Performance, Financial Performance, Financial Sustainability
- Gap Closing: Positive Behavior Intervention & Supports
- Early Literacy: Proficiency in 3rd Grade Reading
- Comparative Schools Data: Similar School #1
- Other Academics Measures: Subgroup, Reading, Math, Improving K-3 Literacy
- Student Discipline: Grades K-3, Grades 4-8
- Organizational & Operational: Exceeds- On-Time Rate, Accuracy Percentages

STOCKYARD ELEMENTARY'S 2022-23 ACADEMIC GOALS USING THE NWEA ASSESSMENT:

GOAL	OUTCOME
10% of students with disabilities will increase their Percentile Rank in Reading from winter to spring benchmarking	Achieved. 30% showed an increase from winter to spring
The percentage of students scoring at or above grade level in Reading when comparing fall to spring benchmarking will increase by 1%	Achieved. 30% showed an increase of scoring at or above grade level from fall to spring
The percentage of students scoring at or above grade level in Math when comparing fall to spring benchmarking will increase by 1%	Achieved. 28% showed an increase of scoring at or above grade level from fall to spring
The percentage of K-3 students scoring at or above grade level when comparing fall to spring benchmarking will increase by 1%	Achieved. 32% of K-3 students scored at or above grade level when comparing fall to spring benchmarking



SCHOOL BOARD PRESIDENT CHARLES LEDGER

BOARD VICE PRESIDENT
BOGUSIA CHMIELEWSKI

BOARD SECRETARY

DONNA STELTER

BOARD MEMBERS
THOMAS BONNER
RODNEY SPENCER



AUTHORIZED BY

The Educational Service Center of Lake Erie West (ESCLEW) served as a sponsor for Constellation Schools: Stockyard Community Elementary during the 2022-2023 school year. ESCLEW monitored the school's academic and fiscal performance, as well as organization and operation of the school, and determined that the school was overall compliant with all laws and rules.





FINANCIAL DATA

State Sources 1,515,306
Federal Sources 1,108,640
Local Sources 0
TOTAL REVENUES \$2,623,946

Salaries & Wages
Employee Benefits
Purchased Services
Supplies & Materials
Capital Outlay
Other Expenses
TOTAL EXPENSES
560,345
163,096
1,226,241
132,106
244,332
578,180

At time of publication, 2023 fiscal year data was not available from the Ohio Auditor of State. For updated information visit: www.auditor.state.oh.us



